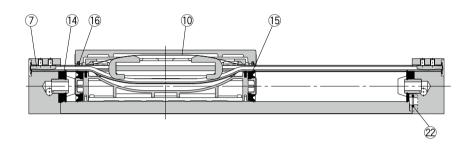
Mechanically Jointed Rodless Cylinder/Basic Type

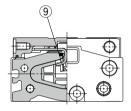
MY3A Series ©16, ©20, ©25, ©32 ©40, ©50, ©63

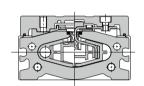


Construction

The seal belt has been changed since June 2015 (Lot no. TT). When replacing the seal belt of a cylinder that was purchased before the change, order the belt clamp shown in the table below only for ø40 and ø50 sizes. Lot number checking method ⇒ p. 770







* The numbers correspond with those in the "Construction" of the MY3 series in the Web Catalog.

Replacement Parts: Seal Kit (7, 9, 10, and 16 are not included in the seal kit. Order them as required with the individual part numbers provided.)

Treplace in the last of the last last last last last last last last										
No.	Description	Material	Qty.	MY3A16	MY3A20	MY3A25	MY3A32	MY3A40	MY3A50	MY3A63
7	Belt clamp	Polybutylene terephthalate		_	_	_	_	MYA40-31- R6658B	MYA40-31- R6658B	_
9	Seal belt	Urethane Polyamide	1	MY3A16-16C- Stroke	MY3A20-16C- Stroke	MY3A25-16C- Stroke	MY3A32-16C- Stroke	MY3A40-16C- Stroke	MY3A50-16C- Stroke	MY3A63-16A- Stroke
10	Dust seal band	Stainless steel	1	MY3A16-16B- Stroke	MY3A20-16B- Stroke	MY3A25-16B- Stroke	MY3A32-16B- Stroke	MY3A40-16B- Stroke	MY3A50-16B- Stroke	MY3A63-16B- Stroke
16	Scraper	Polyamide	1	MYA16-15- R6656	MYA20-15- AC594	MYA25-15- R6657	MYA32-15- AC595	MYA40-15- R6658	MYA50-15- AC596	MYA63-15- R6659
14	Gasket bumper	NBR	2							
15	Piston seal	NBR	2	MY3A16-PS	MY3A20-PS	MY3A25-PS	MY3A32-PS	MY3A40-PS	MY3A50-PS	MY3A63-PS
22	O-ring	NBR	4							

^{*} The seal kit includes (4), (5), and (2). Order the seal kit based on each bore size.

Order with one of the following part numbers when only the grease pack is required.

Grease pack part no.: GR-S-010 (10 g), GR-S-020 (20 g)



^{*} The seal kit includes a grease pack (10 g).

When 9 and 10 are shipped as single units, a grease pack is included (10 g per 1000 strokes).

^{*} For instructions on how to replace replacement parts/seals, refer to the operation manual.