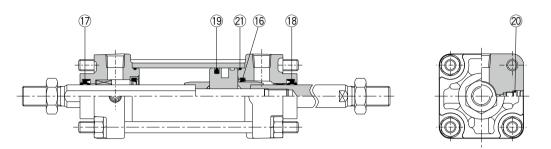
Air Cylinder/Non-rotating Rod Type: Double Acting, Double Rod

CA2KW Series 040, 050

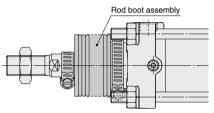
The Replacement Procedure is on р. **381**

Construction

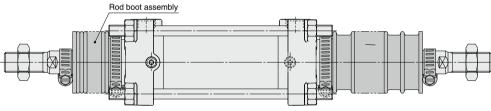


* The numbers correspond with those in the "Construction" of the CA2KW series in the Web Catalog.

With rod boot on one side



With rod boot on both sides



* Replaceable with the rod boot assembly For details on replacement part numbers, refer to page 248.

Seal Kit List

No.	Description	Material	Note		
16	Cushion seal	Urethane			
17	Rod seal A	NBR			
18	Rod seal B	NBR	20 is a non-replaceable		
19	Piston seal	NBR	part, so it is not included in the seal kit.		
20	Cushion valve seal	NBR			
21)	Cylinder tube gasket	NBR			

Disassembly/Replacement

1. Please consult with SMC when the rod seal is to be replaced.

When the rod seal is to be replaced, make sure that the seal's width across flats matches that of the non-rotating guide.

A rod seal may allow air leakage depending on the position where it is installed. Therefore, please consult with SMC when a rod seal is to be replaced.

2. Do not replace the non-rotating guide.

Since the non-rotating guide is press fitted, the entire cover assembly needs be replaced instead of a single part.

Replacement Parts: Seal Kit

Bore size (mm)	Part no.	Contents			
40	CA2KW40-PS	Set of nos. (6, (7), (18, (19, 21)			
50	CA2KW50-PS				
63	CA2KW63-PS	10, 10, 10, 10, 10			

* The seal kit includes (6, 1), (8, 1), and (2). Order the seal kit based on each bore size.

* The seal kit includes a grease pack (ø40, ø50: 10 g, ø63, ø80: 20 g, ø100: 30 g).

Order with one of the following part numbers when only the grease pack is required.

Grease pack part no.: GR-S-010 (10 g), GR-S-020 (20 g)



^{*} Do not disassemble the trunnion type.