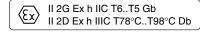
### **ATEX Compliant**

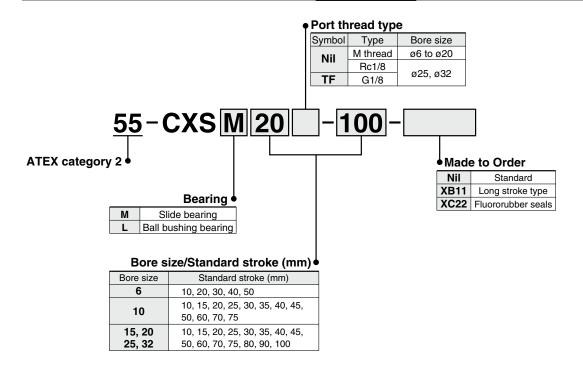
## **Dual Rod Cylinder/Basic Type**

# **Series 55-CXS** ø6, ø10, ø15, ø20, ø25, ø32

 $\epsilon$ 



### **How to Order**



All other specifications are the same as the standard products Series CXS. Click here for details.

Refer to page 69 for applicable auto switches.



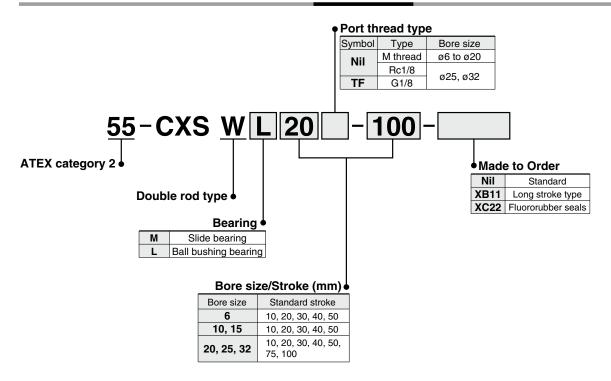
### ATEX Compliant

## **Dual Rod Cylinder/Double Rod Type**

# Series 55-CXSW Ø6, Ø10, Ø15, Ø20, Ø25, Ø32

II 2G Ex h IIC T6..T5 Gb II 2D Ex h IIIC T78°C..T98°C Db

### **How to Order**



All other specifications are the same as the standard products Series CXS. Click here for details.

Refer to page 69 for applicable auto switches.



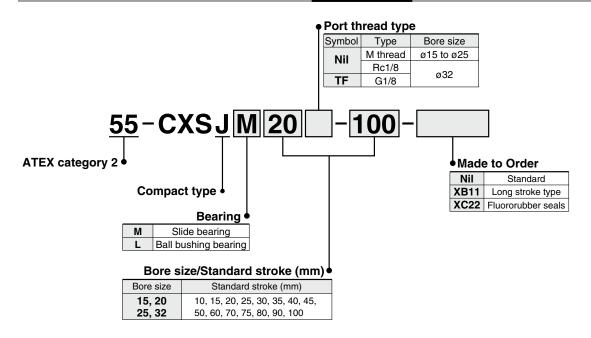
### ATEX Compliant

### **Dual Rod Cylinder/Basic Type**

# Series 55-CXSJ ø15, ø20, ø25, ø32

Ex II 2G Ex h IIC T6..T5 Gb
II 2D Ex h IIIC T78°C..T98°C Db

### **How to Order**



All other specifications are the same as the standard products Series CXSJ. Click here for details.

Refer to page 69 for applicable auto switches.

