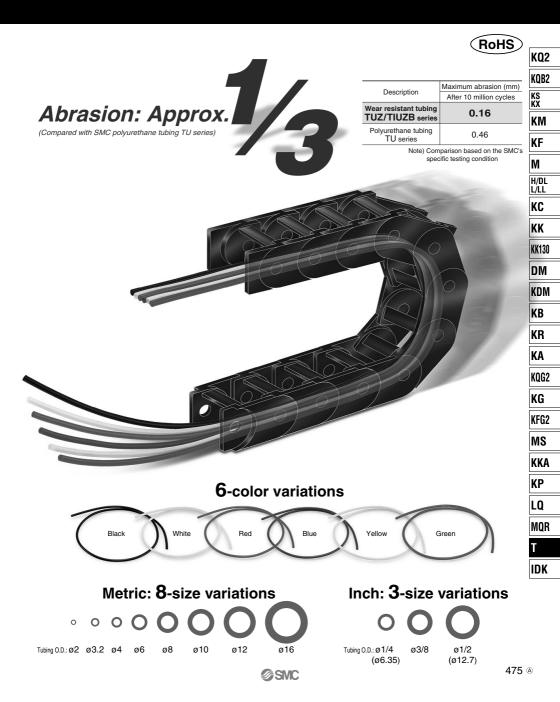
Wear Resistant Tubing

TUZ/TIUZB Series



Wear Resistant Tubing



Model

— 20 m roll 🛛 — 100 m roll

		Tubing size										
		Metric size (TUZ series)							Inch size (TIUZB series)			
Model		TUZ0212	TUZ3220	TUZ0425	TUZ0604	TUZ0805	TUZ1065	TUZ1208	TUZ1610	TIUZB07	TIUZB11	TIUZB13
Tubing O.D. (mm)		2	3.2	4	6	8	10	12	16	6.35	9.53	12.7
Tubing I.D. (mm)		1.2	2	2.5	4	5	6.5	8	10	4.23	6.35	8.46
Black (B)		⊢₫—								_		_
White (W)			—Ē—	—Ō—	— • —	— • —	—ē—	— • —		•	•	•
Red (R)				— <u></u>	•	_	•	•		•	•	•
Blue (BU)			— <u> </u>	— <u> </u>	<u>•</u>	<u>•</u>		<u>•</u>		•	•	•
Yellow (Y)					_	— <u></u>	— <u></u>	— <u></u>				•
Green (G)				— <u></u>	— <u> </u>	— <u> </u>	— <u> </u>	— <u> </u>		•	•	•
Specification	s											
Fluid Note 1, 2)		Air/Water										
Applicable fittings		One-touch fittings KQ2 series, Insert fittings KF series, Stainless steel 316 insert fittings KFG2 series, Miniature fittings M/MS series (hose nipple type)										
	20°C	0.8										
Max. operating pressure (MPa)	40°C	0.6										
pressure (mra)	60°C	0.4										
Operating vacuum pressure Note 3) (kPa)		-101.3										
Min. bending radius Note 4) (mm)		4	10	10	15	20	27	35	45	23	27	35
Operating temperature		-20 to +60°C (Water: 0 to 40°C) (No freezing)										
Material		Special polyurethane										

Note 1) Applicable for general industrial water. Please consult with SMC if using other kinds of fluid. Surge pressure must be under the max. operating pressure. If the surge pressure exceeds the maximum operating pressure, it will result in damage to fittings and tubes.

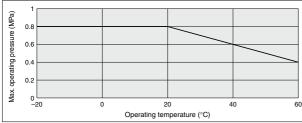
pressure exceeds the maximum operating pressure, it will result in damage to fittings and tubes. Note 2) Abnormal temperature rise caused by adiabatic compression may result in the tube bursting.

Note 3) As the operating vacuum pressure varies depending on the applicable fittings, be sure to check the fitting specifications beforehand.

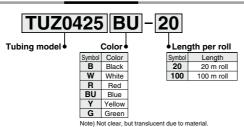
Note 4) The minimum bending radius means the value measured by the method shown in the figure at the right at the temperature of 20°C when the tube is bent. The minimum bending radius assumes static piping. If the tube is used in a moving part, provide extra length to the tube. Check the bending radius recommended by the flexible protection tube manufacturer for sure if the tube is used in the flexible protection tube.

@SMC

Max. Operating Pressure



How to Order



How to Calculate Minimum Bending Radius



Bend the tube into U-form at the temperature of 20° C. Fix one end and close loop gradually. Measure 2R when the tube breaks or is crushed.

Reference Data: Abrasion due to Flexible Protection Tube

Test Conditions

Test tube	TUZ0604, TU0604		
Quantity of tube tested	5 pcs. for each		
Operating speed	1500 mm/sec		
Operating frequency	90 c.p.m		
Stroke L	500 mm		
Bending radius R	28 mm		
Material of flexible protection tube	Special engineering plastic		
Tube tie	Not used		

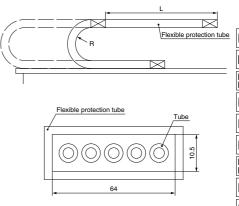
Test Results

Model	Maximum abrasion after 10 million cycles (mm)			
TUZ0604	0.16			
TU0604	0.46			

As this test was an acceleration test, the tube bending radius was out of the flexible protection tube manufacturer's allowable range.

When the flexible protection tube is used in the actual application, check the manufacturer's catalog specifications.

The values in the table above are representative values, and not guaranteed.



Tube dimensions inside the flexible protection tube

Made to Order

Multi-core, same color specification TFU-X73

Flat type of the TUZ series Number of cores: 2 to 12 cores Specification: Same color

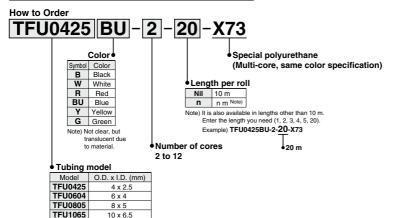
Multi-core, multi-color specification TUZ-X169 to X172, -X204

Number of cores: 2 to 12 cores Specification: **Multi-color** Refer to page 478 for details.

TFU1208

12 x 8

The identification line is not shown. Please contact SMC for detailed specifications, dimensions, and delivery.





Wear Resistant Flat Tubing Multi-core, Multi-color Specification **TUZ Series** RoHS

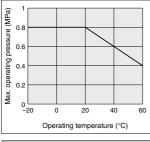
Compact piping possible 6 color variations Abrasion: Approx. 1/3

* Compared with SMC polyurethane tubing TU series (Refer to the table below)

Description	Maximum abrasion (mm)		
Description	After 10 million cycles		
Wear resistant tubing TUZ series	0.16		
Polyurethane tubing TU series	0.46		

Note) Comparison based on the SMC's specific testing condition

Max. Operating Pressure



▲ Precautions

Be sure to read this before handling the products. Refer to back page 50 for Safety Instructions and pages 13 to 17 for Fittings and Tubing Precautions.

▲Caution

1. Please consult with SMC if using for any fluids other than air.

2. As a result of product design characteristics, there are cases of very slight leakage.

How to measure the minimum bending radius



Bend the tube into a U shape at a temperature of 20°C. Fix one end and bend the loop gradually. Measure 2R when the tube breaks or is crushed.

Specifications


Mode		TUZ0425	TUZ0604	TUZ0805	TUZ1065	TUZ1208		
Tubing O.D	. (mm)	4	6	8	10	12		
Tubing I.D.	(mm)	2.5	4	5	6.5	8		
Black (B)								
White (W)								
Red (R)		• •	•	•	+	•		
Blue (BU)		├── ♦───	— • ——	— • ——	+	 		
Yellow (Y)		┝──∳──	•		+	•		
Green (G)		┝──●──	•	•	•	•		
	2 cores	X169 (Roll)						
Number of	3 cores	X170 (Roll)						
cores	4 cores	X171 (Roll)						
coles	5 cores	X172 (Roll)						
	6 cores	X204 (Roll)						
Fluid Note 1)		Air						
Max. operating	20°C	0.8						
pressure	40°C	0.6						
MPa	60°C	0.4						
Applicable fittings		One-touch fitting, Insert fitting, Miniature fitting (Hose nipple type)						
Operating vacuum pressure Note 2) (kPa)		-101.3						
Min. bending radiu	s Note 3) (mm)	10	15	20	27	35		
Operating tem	perature	-20 to +60°C						
Material		Special polyurethane						

Note 1) Abnormal temperature rise caused by adiabatic compression may result in the tube bursting.

Note 2) As the operating vacuum pressure varies depending on the applicable fittings, be sure to check the fitting specifications beforehand.

Note 3) The minimum bending radius means the value measured by the method shown in the figure on the left below at the temperature of 20°C when the tube is bent. The minimum bending radius assumes static piping. If the tube is used in a moving part, provide extra length to the tube. Check the bending radius recommended by the flexible protection tube manufacturer for sure if the tube is used in the flexible protection tube.

How to Order





TUZ/TIUZB Series Specific Product Precautions

Be sure to read this before handling the products.

Refer to back page 50 for Safety Instructions and pages 13 to 17 for Fittings and Tubing Precautions.

Selection

MWarning

1. Confirm the specifications.

Products represented in this catalog are designed only for use with compressed air system applications (including vacuum). Do not use at pressure or temperature beyond the range of specifications, as this can cause damage or malfunction. (Refer to the specifications.)

2. In case of using the product for medical care

This product is designed for use with compressed air system applications for medical care purposes. Do not use in transfer applications to a human living body, or in contact with human bodily fluids, body tissues.

1. Do not use in locations where the connecting threads and tube connection will slide or rotate.

The connecting threads and tube connection will come apart under these conditions.

Use rotary type one-touch fittings (KS, KX series) in cases where sliding or rotation will occur.

- 2. Use the tube at or above the minimum bending radius. Using below the minimum bending radius can cause breakage or flattening of the tube.
- 3. Never use the tube for anything flammable, explosive or toxic such as gas, fuel gas, or cooling mediums, etc.

Because the contents may penetrate outward.

4. Use the suitable fittings for the tube size.

Mounting

Caution

- 1. Confirm model number, size, etc. before installing. Check if there is damage, gouge, crack, etc. on the tube.
- When the tube is connected, consider factors such as changes in the tubing length due to pressure, and allow sufficient leeway.
- Do not apply unnecessary forces such as twisting, pulling, moment loads, etc. on fittings and tube. This will cause damage to fittings or flattening, bursting or disconnection of tube, etc.
- Mount so that tube is not damaged due to tangling. This will cause flattening, bursting or disconnection of tube, etc.

Piping

≜Caution

1. Preparation before piping

Before piping is connected, it should be thoroughly blown out with air (flushing) or washed to remove chips, cutting oil and other debris from inside the pipe. Not allowing chips of the piping thread or the seal material to go in.

The minimum bending radius assumes static piping. If the tube is used in a moving part, provide extra length to the tube. Check the bending radius recommended by the flexible protection tube manufacturer for sure if the tube is used in the flexible protection tube.

Air Supply

▲Warning

1. Types of fluid

This product is designed for use with compressed air.

2. In case of excessive condensation

Excessive condensation in compressed air may cause malfunction of pneumatic devices. Installation of an air dryer, water separator before filter is recommended.

3. Drain flushing

If condensation in the drain bowl of an air filter is not emptied on a regular basis, the condensation will enter the outlet side, causing malfunction of pneumatic devices.

If the drain flushing is difficult, installation of a filter with an auto drain option is recommended.

For compressed air quality, refer to SMC's "Air Preparation Equipment Model Selection Guide."

Operating Environment

Warning

- 1. Do not use in locations having an explosive atmosphere.
- 2. Do not operate in locations where vibration or impact occurs.
- 3. In locations near heat sources, block off radiated heat.

Maintenance

Caution

- 1. Perform periodic inspections to check the following problems and replace the tube, if necessary.
 - a) Cracks, gouges, wearing, corrosion
 - b) Air leakage
 - c) Twists or crushing of tube
 - d) Hardening, deterioration, softening of tube
- 2. Do not repair or patch the replaced tube or fittings for reuse.

