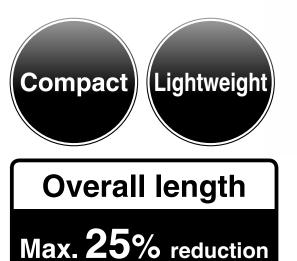
# INFORMATION

# Air Cylinder CJ2 Compact Type



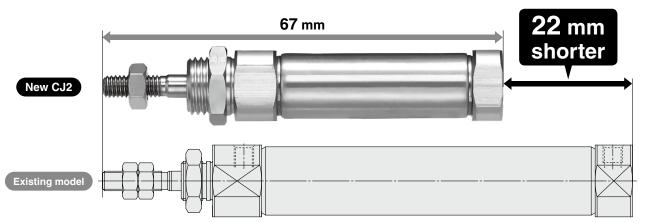
### ø10, ø16





Overall length comparison (15 mm stroke, Without auto switch magnet) [mm]

Bore size	New CJ2	Existing model CJ2	Reduction	Reduction rate [%]		
10	67	89	22	25		
16	69.5	90	20.5	23		



Weight
Max. 27% reduction

Weight comparison (15 mm stroke, Without auto switch magnet) [g]										
Bore size	New CJ2	Existing model CJ2	Reduction	Reduction rate [%]						
10	19	26	7	27						
16	41	54	13	24						

### New rail type auto switch mounting bracket

#### Applicable to the D-M9 (Direct mounting possible)

\* An auto switch with a reduced overall length is available upon request. (Produced upon receipt of order)

Please contact your local sales representative for more details.

The specifications are the same as those of the existing CJ2 series.





## CJ2-X3175

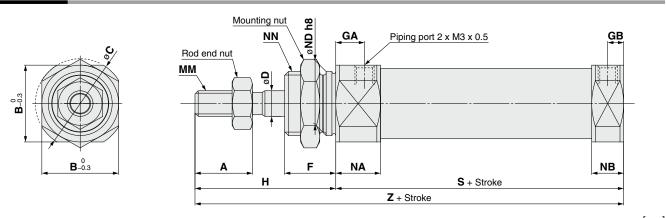
#### Specifications

Bore size [mm]	10	16						
Action	Double acting, Single rod							
Fluid	Air							
Proof pressure	1 N	1Pa						
Max. operating pressure	0.7	MPa						
Min. operating pressure	0.06 MPa							
Ambient and fluid	Without auto switch: $-10^{\circ}$ C to $70^{\circ}$ C (No freezing) With auto switch : $-10^{\circ}$ C to $60^{\circ}$ C							
temperatures	With auto switch : -10°C to 60°C (No neezing)							
Cushion	Rubber bumper							
Lubrication	Not required (Non-lube)							
Piston speed	50 to 750 mm/s							
Allowable kinetic energy	0.035 J 0.090 J							
Stroke length tolerance	+1.0 0							

#### **Standard Strokes**

	[mm]
Bore size	Standard stroke
10, 16	15, 30, 45, 60, 75, 100

#### Dimensions



Bore	•	D	<b>^</b>	<b>_</b>	E	GA	GB	ш	ММ	NA	ND	ND h8	18 NN	Without auto switch		With auto switch	
size	A	Р			「	GA	GD			NA	NB			S	Z	s	Z
10	9	12	14	4	8	4.5	2.5	22	M4 x 0.7	7	5	10_0_022	M10 x 1.0	30	52	34	56
16	11	18.3	20	5	8	4.5	2.5	24	M5 x 0.8	7	5	12-0.027	M12 x 1.0	30.5	54.5	35.5	59.5

\* The rod end nut and mounting nut come with the product. If they are required separately, order according to the details below. Rod end nut: ø10: NTJ-010C, ø16: NTJ-015C Mounting nut: ø10: SNPS-006, ø16: SNKJ-016C

### **▲** Specific Product Precautions

### **A**Caution

#### 1. Do not apply external force to the auto switch mounting rail.

Doing so may cause the rail to become deformed, resulting in auto switch malfunction. In addition, repeatedly bending or stretching the lead wires may also result in malfunction.

**Safety Instructions** Be sure to read the "Handling Precautions for SMC Products" (M-E03-3) and "Operation Manual" before use.

### SMC Corporation

Akihabara UDX 15F, 4-14-1, Sotokanda, Chiyoda-ku, Tokyo 101-0021, JAPAN Phone: 03-5207-8249 Fax: 03-5298-5362 https://www.smcworld.com © 2019 SMC Corporation All Rights Reserved

 ${}_{\textcircled{O}}$  Specifications are subject to change without prior notice and any obligation on the part of the manufacturer.